Feedback Collection Formats

Instruction to fill the Feedback Form:

- 1 Give your observations in the form of a numerical value in a scale of 1(Lowest) to 5(Highest) for quantitative points.
- 2 For qualitative points, you can give your suggestions in the form of bulletted write-ups.
- 3 Your observations on all points of the questionnnaire is a must.

Feedback on Academics

	Highest				Lowest
1. Punctuality of teachers for their theory and laboratory classes.	5	4	3	2	1
2. Effectiveness of classroom delivery.	5	4	3	2	1
3. Syllabus coverage in theory and laboratory classes.	5	4	3	2	1
4. Teacher's preparation for their classes.	5	4	3	2	1
5. Assignments and home work is a regular activity.	5	4	3	2	1
6. Effectiveness of doubt clearing/Tutorial classes.	5	4	3	2	1
7. Teacher incite or encourages new ideas among students.	5	4	3	2	1
8. Communication skill of teachers.	5	4	3	2	1
9. Internal answer scripts evaluations are suggestive and impartial.	5	4	3	2	1
10. Prevailing syllabus makes you industry ready.	5	4	3	2	1
11. Value added courses are effective in making you industry ready	, 5	4	3	2	1
12. Effectiveness of Certificate courses being offered.	5	4	3	2	1

•	As per your perception and understanding, plz enlist 3 major strengths of academic system prevailing in the institution.
1.	
2.	
3.	
•	As per your perception and understanding, plz enlist 3 major flaws/weaknesses of academic system prevailing in the institution.
1.	
2.	
3.	

Feedback on Learning Environment

	Highest				Lowest
1. Effectiveness of ICT mode of Teaching Learning Process.	5	4	3	2	1
2. Existing ICT infra is sufficient to meet requirements.	5	4	3	2	1
3. Overall natural habitat or learning ambiance of the campus.	5	4	3	2	1
4. Effectiveness of grievance redressal cells available in the campus.	5	4	3	2	1
5. Effectiveness of mechanism put in place to address students' concern so far prevailing curriculum is concerned.	5	4	3	2	1
6. Effectiveness of Central Library in catering to the needs.	5	4	3	2	1
7. Your camaraderie with Teachers and Para-Teaching staffs.	5	4	3	2	1

As per your	perception	ana	understanding,	pız	ennst	3	major	strengths	OΙ	Learning
Environment	available in	the in	nstitution.							

2.
3.

• As per your perception and understanding, plz enlist 3 major flaws/weaknesses of Learning Environment available in the institution.

1.				
2.				
3.				

Feedback on Campus Facilities

	Highest				Lowest
1. The quality of food served in the hostel.	5	4	3	2	1
2. The quality of housekeeping services provided.	5	4	3	2	1
3. The quality of emergency medical services.	5	4	3	2	1
4. Safety and security provided in the campus.	5	4	3	2	1
5. Cleanliness of the Campus Environment.	5	4	3	2	1

•	As per your	perception	and	understanding,	plz	enlist 3	major	strengths	of	Campus
	Facilities avai	lable in the	instit	ution.						

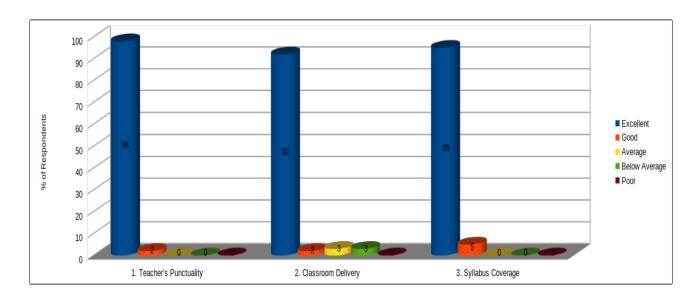
1.		
2.		
3.		

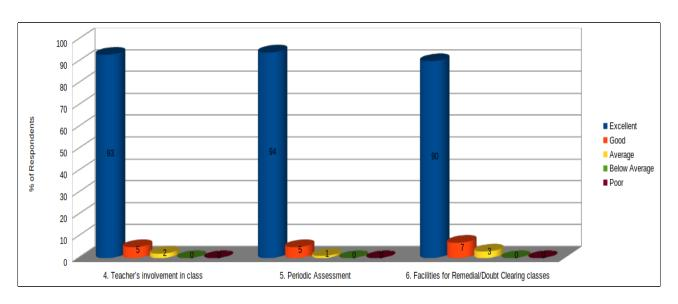
• As per your perception and understanding, plz enlist 3 major flaws/weaknesses of Campus Facilities available in the institution.

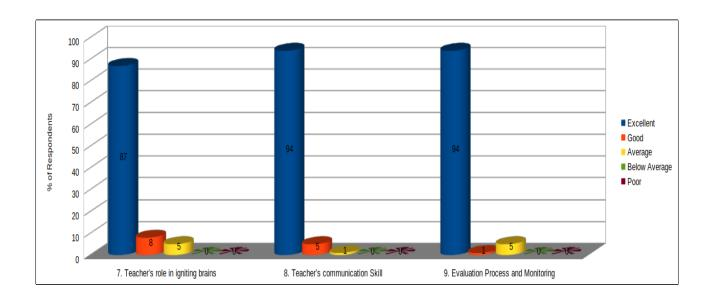
1.		
2.		
3.		

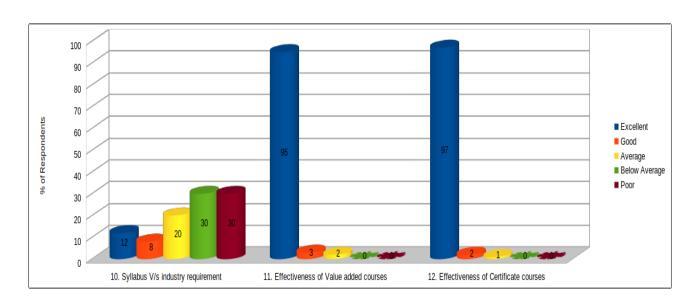
Student Satisfaction Survey(on Academics) Analysis Report(AY-2017-18)

	Student	Satisfaction Su	ırvey Analysis	Report on Academi	cs for Acader	mic Year 2017-18
Questionnaire Point	Excellent	Good	Average	Below Average	Poor	Remark
Teacher's Punctuality	98	2	0	0	0	Excellent
Classroom Delivery	92	2	3	3	0	Needing Improvement
Syllabus Coverage	95	5	0	0	0	Excellent
Teacher's involvement in class	93	5	2	0	0	Needing Improvement
5. Periodic Assessment	94	5	1	0	0	Needing Improvement
Facilities for Remedial/Doubt Clearing classes	90	7	3	0	0	Needing Improvement
7. Teacher's role in igniting brains	87	8	5	0	0	Needing Improvement
Teacher's communication Skill	94	5	1	0	0	Excellent
Evaluation Process and Monitoring	94	1	5	0	0	Good. Need to make it 100%.
10. Syllabus V/s industry requirement	12	8	20	30	30	Poor. University need to be communicated through appropriate channel for bringing changes in the prevailing syllabus.
11. Effectiveness of Value added courses	95	3	2	0	0	Excellent
12. Effectiveness of Certificate courses	97	2	1	0	0	Excellent



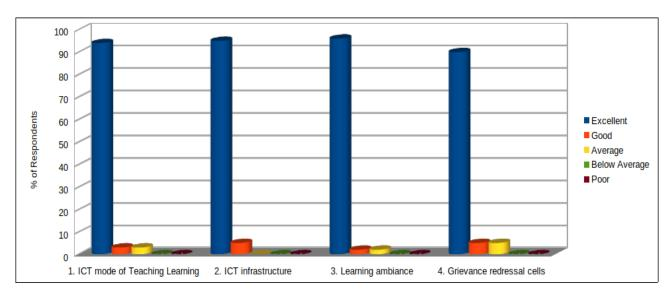


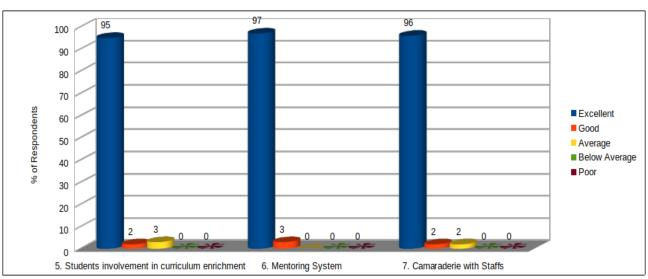




Student Satisfaction Survey(on Learning Environment) Analysis Report(AY-2017-18)

Student Satisfaction Survey Analysis Report on Learning Environment for Academic Year 2017-18										
Questionnaire Point	Excellent	Good	Average	Below Average	Poor	Remark				
1. ICT mode of Teaching Learning	94	3	3	0	0	Excellent				
2. ICT infrastructure	95	5	0	0	0	Excellent				
3. Learning ambiance	96	2	2	0	0	Excellent				
4. Grievance redressal cells	90	5	5	0	0	Needing Improvement				
5. Students involvement in curriculum enrichment	95	2	3	0	0	Excellent				
6. Mentoring System	97	3	0	0	0	Excellent				
7. Camaraderie with Staffs	96	2	2	0	0	Excellent				





Student Satisfaction Survey(on Campus Facilities) Analysis Report(AY-2017-18)

Student Satisfaction Survey Analysis Report on Campus Facilities for Academic Year 2017-18											
Questionnaire Point	Excellent	Good	Average	Below Average	Poor	Remark					
1. Quality of food in the hostel.	90	4	6	0	0	Needing Improvement					
2. Housekeeping services.	95	5	0	0	0	Needing Improvement					
3. Emergency medical services.	97	3	0	0	0	Excellent					
4. Safety and security.	96	2	2	0	0	Excellent					
5. Camaraderie with staff and administration.	97	3	0	0	0	Excellent					

