Feedback Collection Formats

Instruction to fill the Feedback Form:

- 1 Give your observations in the form of a numerical value in a scale of 1(Lowest) to 5(Highest) for quantitative points.
- 2 For qualitative points, you can give your suggestions in the form of bulletted write-ups.
- 3 Your observations on all points of the questionnnaire is a must.

Feedback on Academics

	Highest				Lowest
1. Punctuality of teachers for their theory and laboratory classes.	5	4	3	2	1
2. Effectiveness of classroom delivery.	5	4	3	2	1
3. Syllabus coverage in theory and laboratory classes.	5	4	3	2	1
4. Teacher's preparation for their classes.	5	4	3	2	1
5. Assignments and home work is a regular activity.	5	4	3	2	1
6. Effectiveness of doubt clearing/Tutorial classes.	5	4	3	2	1
7. Teacher incite or encourages new ideas among students.	5	4	3	2	1
8. Communication skill of teachers.	5	4	3	2	1
9. Internal answer scripts evaluations are suggestive and impartial.	5	4	3	2	1
10. Prevailing syllabus makes you industry ready.	5	4	3	2	1
11. Value added courses are effective in making you industry ready	, 5	4	3	2	1
12. Effectiveness of Certificate courses being offered.	5	4	3	2	1

•	As per your perception and understanding, plz enlist 3 major strengths of academic system prevailing in the institution.
1.	
2.	
3.	
•	As per your perception and understanding, plz enlist 3 major flaws/weaknesses of academic system prevailing in the institution.
1.	
2.	
3.	

Feedback on Learning Environment

	Highest				Lowest
1. Effectiveness of ICT mode of Teaching Learning Process.	5	4	3	2	1
2. Existing ICT infra is sufficient to meet requirements.	5	4	3	2	1
3. Overall natural habitat or learning ambiance of the campus.	5	4	3	2	1
4. Effectiveness of grievance redressal cells available in the campus.	5	4	3	2	1
5. Effectiveness of mechanism put in place to address students' concern so far prevailing curriculum is concerned.	5	4	3	2	1
6. Effectiveness of Central Library in catering to the needs.	5	4	3	2	1
7. Your camaraderie with Teachers and Para-Teaching staffs.	5	4	3	2	1

As per your	perception	ana	understanding,	pız	ennst	3	major	strengths	OΙ	Learning
Environment	available in	the in	nstitution.							

2.
 3.

• As per your perception and understanding, plz enlist 3 major flaws/weaknesses of Learning Environment available in the institution.

1.				
2.				
3.				

Feedback on Campus Facilities

	Highest				Lowest
1. The quality of food served in the hostel.	5	4	3	2	1
2. The quality of housekeeping services provided.	5	4	3	2	1
3. The quality of emergency medical services.	5	4	3	2	1
4. Safety and security provided in the campus.	5	4	3	2	1
5. Cleanliness of the Campus Environment.	5	4	3	2	1

•	As per your	perception	and	understanding,	plz	enlist 3	major	strengths	of	Campus
	Facilities avai	lable in the	instit	ution.						

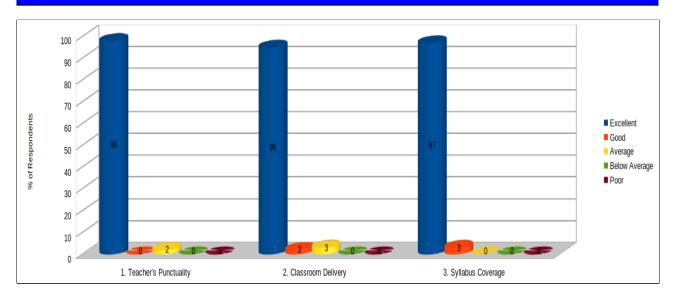
1.		
2.		
3.		

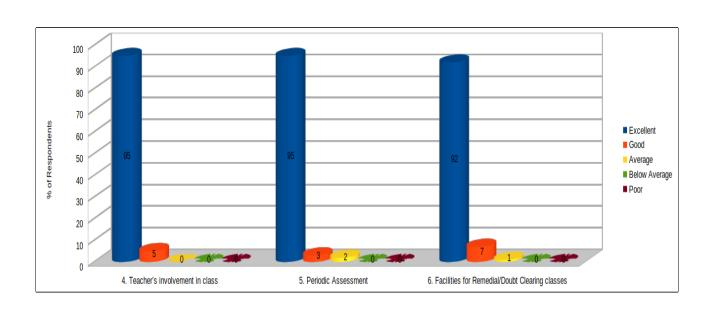
• As per your perception and understanding, plz enlist 3 major flaws/weaknesses of Campus Facilities available in the institution.

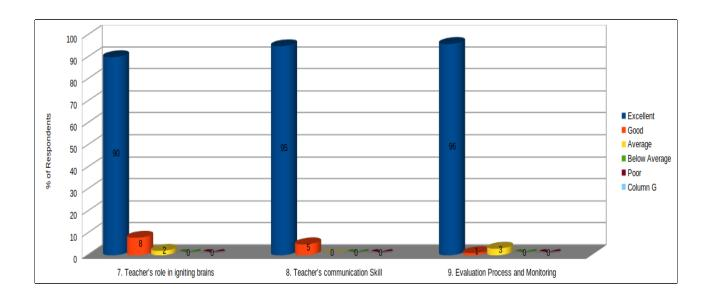
1.		
2.		
3.		

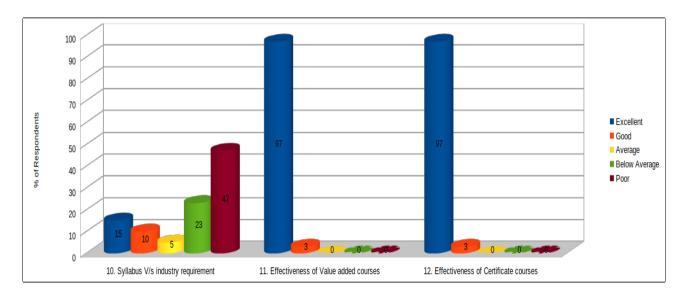
Student Satisfaction Survey(on Academics) Analysis Report(AY-2018-19)

Student	Satisfaction Su	ırvey Analysis	Report on Academi	cs for Acaden	nic Year 2018-19
Excellent	Good	Average	Below Average	Poor	Remark
98	0	2	0	0	Excellent
95	2	3	0	0	Needing Improvement
97	3	0	0	0	Excellent
95	5	0	0	0	Needing Improvement
95	3	2	0	0	Needing Improvement
92	7	1	0	0	Needing Improvement
90	8	2	0	0	Needing Improvement
95	5	0	0	0	Excellent
96	1	3	0	0	Good. Need to make it 100%.
15	10	5	23	47	Poor. University need to be communicated through appropriate channel for bringing changes in the prevailing syllabus.
97	3	0	0	0	Excellent
97	3	0	0	0	Excellent
	98 95 97 95 95 92 90 95 96 15	Excellent Good 98 0 95 2 97 3 95 5 95 3 92 7 90 8 95 5 96 1 15 10 97 3	Excellent Good Average 98 0 2 95 2 3 97 3 0 95 5 0 95 3 2 92 7 1 90 8 2 95 5 0 96 1 3 15 10 5 97 3 0	Excellent Good Average Below Average 98 0 2 0 95 2 3 0 97 3 0 0 95 5 0 0 95 3 2 0 92 7 1 0 90 8 2 0 95 5 0 0 96 1 3 0 15 10 5 23 97 3 0 0	98 0 2 0 0 95 2 3 0 0 97 3 0 0 0 95 5 0 0 0 95 3 2 0 0 92 7 1 0 0 90 8 2 0 0 95 5 0 0 0 95 5 0 0 0 96 1 3 0 0 15 10 5 23 47 97 3 0 0 0



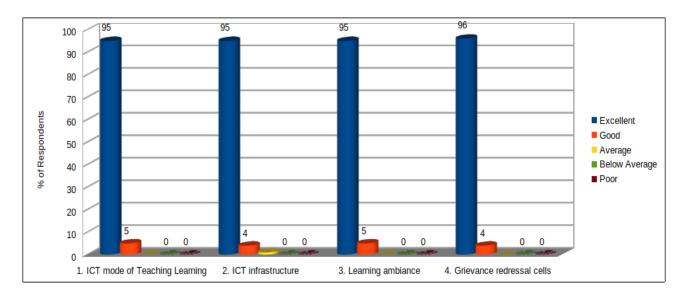


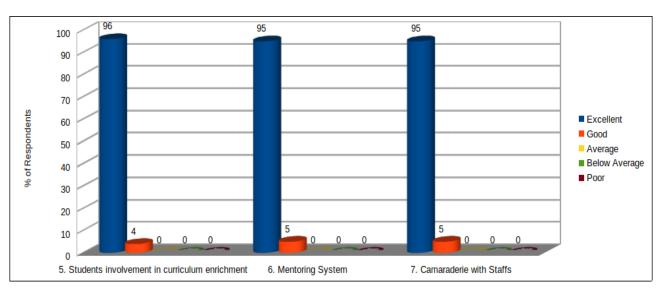




Student Satisfaction Survey(on Learning Environment) Analysis Report(AY-2018-19)

(Student Satisfac	tion Survey A	nalysis Report	on Learning Environ	ment for Aca	demic Year 2018-19
Questionnaire Point	Excellent	Good	Average	Below Average	Poor	Remark
1. ICT mode of Teaching Learning	95	5	0	0	0	Excellent
2. ICT infrastructure	95	4	1	0	0	Excellent
3. Learning ambiance	95	5	0	0	0	Excellent
4. Grievance redressal cells	96	4	0	0	0	Excellent
5. Students involvement in curriculum enrichment	96	4	0	0	0	Excellent
6. Mentoring System	95	5	0	0	0	Excellent
7. Camaraderie with Staffs	95	5	0	0	0	Excellent





Student Satisfaction Survey(on Campus Facilities) Analysis Report(AY-2018-19)

Student Satisfaction Survey Analysis Report on Campus Facilities for Academic Year 2018-19									
Questionnaire Point	Excellent	Good	Average	Below Average	Poor	Remark			
. Quality of food in the hostel.	95	150	0	0	0	Excellent			
. Housekeeping services.	95	3	2	0	0	Excellent			
B. Emergency medical services.	98	2	0	0	0	Excellent			
. Safety and security.	98	2	0	0	0	Excellent			
. Camaraderie with staff and administration.	98	1	1	0	0	Excellent			

